Adaptive Cycling with Boise Parks and Recreation's Adaptive Recreation Program

Boise Parks and Recreation's Adaptive Recreation program called AdVenture offers group bike rides along the Greenbelt during April-October. Participants can use one of our adaptive cycles at no additional cost. See the current group bike ride schedule in the Boise Parks and Recreation Activity Guide at www.cityofboise.org/Adaptive-Recreation.

Not sure which bike will work for you? Please call 208-608-7582 to learn more, register for a bike ride or schedule a bike fitting.







Table of Contents

Handcycle Pedal Options	pg. 3
Upright Handcycles	pgs. 4-7
Small Upright Handcycles	pgs. 8-10
Recumbent Handcycles	pgs. 11-15
Small Recumbent Handcycles	pg. 16
Leg Powered Pedal Options	pg. 17
Upright Trikes	pgs. 18-22
Recumbent Trikes	pgs. 23-29
Recumbent Tandem Trikes	pgs. 30-31
Tandem	pg. 32
Contact Information	pg. 33

AdVenture Adaptive Bike Fleet

Handcycles



Standard

hand pedal



Tri-pin hand pedal from Invacare

"3-Point contact
hand pedal similar to
hand controls used
for vehicles. Allows
for the hands to be
kept in place for people with limited grip
strength. "



QuadGrip hand pedals from QuadGrips.com

AdVenture has a variety of upright and recumbent handcycles in small and large sizes. Some handcycles also have the option of a few styles of hand pedals. Not all pedal systems will work with all cycles, please call 208-608-7582 to learn more.

Silver Sun HT-3 Handcycle Trike

Cycle Features:

Hand brake on left handle

3 speeds

Velcro foot straps







Black Upright Handcycle Invacare Top End

Cycle Features:

Back pedal to brake

14 speeds

Velcro foot straps

Positioning waist and knee belts





Top End Blue Excelerator Upright Handcycle

Cycle Features:

Back pedal to brake

7 speeds

Velcro Foot straps

Positioning waist and knee belts

Hand Pedal Options: standard, tri-pin, or QuadGrips









Green Cyclone Handcycle

Cycle Features:

- Hand crank
- Back pedal to brake
- Style that attaches to wheelchair



Small Upright Handcycle

Yellow Top End Small Excel Handcycle

Cycle Features:

Back pedal brake

Velcro ankle and foot straps

3-speed, located on bar below hand pedals

Waist and leg support straps









Small Upright Handcycle

Purple Top End Small Excel Handcycle

Cycle Features:

Back pedal to brake

Velcro foot straps on top of foot

Positioning waist and knee belts

3-speed, located below hand pedals





Small Upright Handcycle

Yellow Small Quickie Handcycle

Cycle Features:

Back pedal to brake

Adjustable foot strap

Waist belt

1-speed







Recumbent Handcycles XLT

(Red)


Cycle Features:

Seat level shifting on both sides, 24 speed

Brake on right

Must remove hands from hand pedals to brake and shift

Velcro ankle strap with foot support





Blue Recumbent Handcycle

Top End Excelerator XLT Gold

Cycle Features:


Recumbent seating

21 speed

Velcro ankle strap with foot support

Brake and shift is located on the right hand pedal







Top End Force Yellow

Cycle Features:

Recumbent seating

21 speed

Velcro ankle strap with foot support

Brake and shift is located on the right hand pedal















Recumbent Handcycle Red

Cycle Features:

Seat level shifting on both sides— 24 speed
Seat level brake on right side
Must remove hand from pedal to shift and brake
Recumbent seating

Velcro ankle strap with foot support

Recumbent Handcycle Top End Excelerator XLT Navy Blue

Cycle Features:

Recumbent

Seat level shift on the left side


Back pedal to brake

Velcro ankle strap with foot support

Quad grip pedals







Small Recumbent Handcycle

Small Recumbent Handcycle Top End Excelerator XLT Jr.

Cycle Features:

Recumbent seating

Seat level shifting on left

7 speed

Back pedal to brake

Velcro ankle strap with foot support

Velcro support strap around waist







AdVenture Adaptive Bike Fleet

Leg Powered Cycles

AdVenture has a variety of upright and recumbent tricycles, tandem tricycles and tandem cycles in small and large sizes. Some cycles also have the option of adaptive pedals shown below. Not all pedal systems will work with all cycles, please call 208-608-7680 to learn more.



Standard pedal with adjustable foot strap, found on our upright trikes





on our upright trikes



Standard pedal with adjustable heel strap, found mostly with our recumbent trikes





Adaptive foot pedals with ankle and toe straps, found on our recumbent trikes

Worksman Cycle Blue Trike

Cycle Features:

Upright seating

Left side hand brake on handle bar

Right side shift on handle bar

3 Speed

Basket

Cruiser cushion seat

Standard foot pedals







Worksman Cycle Red Trike

Cycle Features:

Upright seating

Left side hand brake on handle bar

1-speed

Basket

Standard foot pedals







Miami Sun

Cycle Features:

Upright seating

Wide seat

Right side hand brake on handle bar

3-speed

Basket

Standard pedals







Small Trike Yellow

Worksman Brevettato

Cycle Features:

Upright seating

Cruiser cushion seat

Hand brake located on right handle bar

3-speed, located on right handle bar

Basket

Adjustable foot strap on pedal







Adaptive Mountain Bike

Schwinn Frontier Mountain Bike

Cycle Features:

Mountain bike with adaptive wheels

Standard pedals

Adjustable seat

Duel brakes on handle bars

7-speed located on right handle bar







Blue Recumbent Sun Trike

Sun Bicycles E2-Tri Classic

Cycle Features:

Duel brakes

3-wheel recumbent

7-speed, located on right handle bar

Wide seat with back support

Velcro ankle and foot strap on pedal







Black Recumbent Sun Trike

Sun Bicycles

Cycle Features:

3-wheel recumbent

Duel brakes

7-speed, located on right side by brake

Cushioned seat

Velcro ankle and foot straps on pedal







Hase Recumbent Trike

Cycle Features:

Duel Brakes


3-wheel recumbent

8-speed, located on right side near brake

Velcro ankle and foot straps on pedal







Tadpole Recumbent Trike Yellow

Terra Trike WizWheelz

Cycle Features:

Duel brakes

7-speed, flick switch on both sides alongside the brake

Standard pedal with heel support





Small White Recumbent KMX Kompact

Cycle Features:

3-wheel recumbent

Duel brakes

7-speed, located on righthand side near brakes

Velcro ankle and foot straps on pedal







Gekko Red Recumbent Catrike

HP Velotechnik

Cycle Features:

Duel brakes

8-speed, located on handles by brakes

Basket

Velcro foot and ankle strap on pedal







Yellow Recumbent Catrike-559

Cycle Features:

Duel brakes


3-wheel recumbent

8-speed, located on right handle bar near brake

Standard pedals with heel support







Recumbent Tandem

Recumbent Tandem Trike Green and Silver The Rover by Terra Trike

Cycle Features:

Independent pedal system

Adaptive pedals in rear

Standard foot pedals with ankle strap

8-speed shift, located on the front right

Duel brakes located in front









Recumbent Tandem

Purple and Silver Recumbent Tandem The Rover by TerraTrike

Cycle Features:

Riders must pedal at the same time

Adaptive pedals in rear

Standard pedals in front with heel rest

8-speed, located on the front righthand side

Duel brakes located in front









Tandem

Burley Tandem

Cycle Features:

Riders must pedal at the same time

Standard pedals both front and back

21 Speed

Duel brakes located in front



Contact Information for

Boise Parks and Recreation - Adaptive Recreation Program

Phone: 208-608-7582

E-Mail: AdVentureProgram@CityOfBoise.org

Website: www.CityOfBoise.org/Adaptive-Recreation

Address: Fort Boise Community Center, 700 Robbins Rd. Boise, ID 83702

Facebook: www.facebook.com/bprAdventureProgram

